

			DA DTO LIOT			
_	PARTS LIST					
ITEM	QTY	PART NO.	PART DESCRIPTION	LENGTH	UNIT WT.	NET WT.
1	. A miles of control and a con			92.99	371.97	
2	3	GRS24	24" X 10' GRIP SPAN BRIDGE CHANNEL		87.48	262.45
3	2	X-COV6	4" X 4" x 1/4" ANGLE (A36)	72 in	41.81	83.62
4	4	X-MPBP	BACKING PLATE FOR X-MPOST	8 in	8.48	33.90
5	8	X-232698	TRPD-HD SUPPORT PLATE - SITE PRO 1	29 1/2 in	8.72	69.77
6	8	SCP	CLAMP HALF, 1/2" x 5-3/4"		1.29	10.34
7	8	SHCM-T	CHAIN MOUNT TIGHTENER BRACKET	3 in	1.84	14.73
8	4	PC312	3-1/2" FENCE POST CAP		0.59	2.34
9	8	X-124312	1/2" X 2" X 2" ANGLE SPACER; WITH 9/16" HOLE	2 in	0.53	4.26
10	16	G58312	5/8" x 3-1/2" HDG HEX BOLT GR5		0.40	6.41
11	32	G58FW	5/8" HDG USS FLATWASHER	1/8 in	0.07	2.25
12	16	G58LW	5/8" HDG LOCKWASHER		0.03	0.42
13	16	G58NUT	5/8" HDG HEAVY 2H HEX NUT		0.13	2.08
14	16	X-UB1358	1/2" X 3-5/8" X 5-1/2" X 3" GALV U-BOLT		0.77	12.36
15	8	G1203	1/2" x 3" HDG HEX BOLT GR5 FULL THREAD	3 in	0.22	1.74
16	8	G1202	1/2" x 2" HDG HEX BOLT GR5	2 in	0.18	1.41
17	32	G12FW	1/2" HDG USS FLATWASHER	3/32 in	0.03	1.09
18	48	G12LW	1/2" HDG LOCKWASHER	1/8 in	0.01	0.67
19	56	G12NUT	1/2" HDG HEAVY 2H HEX NUT		0.07	4.01
20	12	X-JB8	J-BOLT, 3/8" X 8" X 6" THREADED		0.33	3.97
21	12	SQW38	3/8" SQUARE WASHER (GALV.)	2 in	0.27	3.28
22	12	G38LW	3/8" HDG LOCKWASHER		0.01	0.08
23	12	G38NUT	3/8" HDG HEAVY 2H HEX NUT		0.03	0.41
					TOTAL WT. #	893.54

TOLERANCE NOTES

TOLERANCES ON DIMENSIONS, UNLESS OTHERWISE NOTED ARE: SAWED, SHEARED AND GAS CUT EDGES (± 0.030°) DRILLED AND GAS CUT HOLES (± 0.030°) - NO CONING OF HOLES LASER CUT EDGES AND HOLES (± 0.010°) - NO CONING OF HOLES BENDS ARE ± 1/2 DEGREE

ALL OTHER MACHINING (± 0.030") ALL OTHER ASSEMBLY (± 0.060")

PROPRIETARY NOTE:
THE DATA AND TECHNIQUES CONTAINED IN THIS DRAWING ARE PROPRIETARY INFORMATION OF VALMONT
INDUSTRIES AND CONSIDERED A TRACE SECRET. ANY USE OR DISCLOSURE WITHOUT THE CONSENT OF
VALMONT INDUSTRIES IS STRICTLY PROHIBITED.

DESCRIPTION

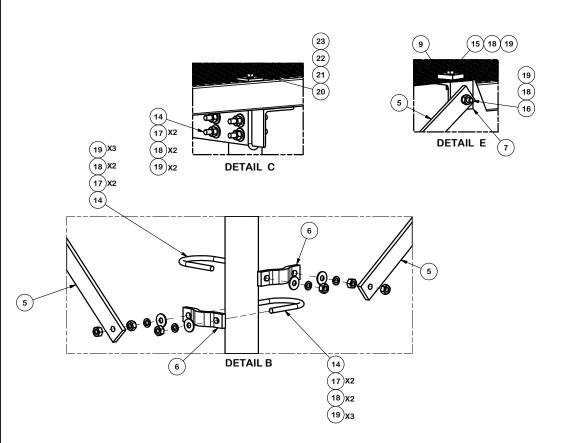
6' WIDE X 10' LONG COV FOR MODULAR EQUIPMENT PLATFORM

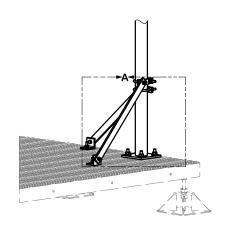


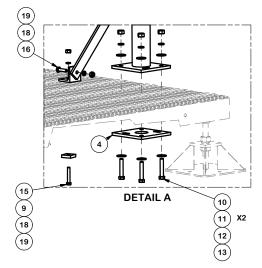
Locations:
New York, NY
Atlanta, GA
Support Team: Los Angeles, CA
1-888-753-7446
Salem, OR
Dallas, TX

CPD NO. DRAWN BY				_		
		DRAWN BY	ENG. APPROVAL	PART NO.		
		CEK 12/5/2016		MPCOV610	0	
CLASS	SUB	DRAWING USAGE	CHECKED BY	DWG. NO.	Π.	
81	02	CUSTOMER	BMC 12/9/2016	MPCOV610	3	
	CLASS	CLASS SUB	CLASS SUB DRAWING USAGE	CLASS SUB DRAWING USAGE CHECKED BY	CEK 12/5/2016 MPCOV610 CLASS SUB DRAWING USAGE CHECKED BY DWG. NO.	

ALTERNATE BRACING LOCATION







TOLERANCE NOTES TOLERANCES ON DIMENSIONS, UNLESS OTHERWISE NOTED ARE: SAWED, SHEARED AND GAS CUT EDGES (\$ 0.030") - NO CONING OF HOLES LASER CUT EDGES AND HOLES (\$ 0.030") - NO CONING OF HOLES BENDS ARE ± 1/2 DEGREE ALL OTHER MACHINING (± 0.030") ALL OTHER ASSEMBLY (± 0.060") PROPRIETARY NOTE: THE DATA AND TECHNIQUES CONTAINED IN THIS DRAWING ARE PROPRIETARY INFORMATION OF VALIMONT INDUSTRIES AND CONSIDERED A TRADE SECRET. ANY USE OR DISCLOSURE WITHOUT THE CONSENT OF VALIMONT INDUSTRIES IS STRICTLY PROMISITED.

6' WIDE X 10' LONG COV FOR MODULAR EQUIPMENT PLATFORM

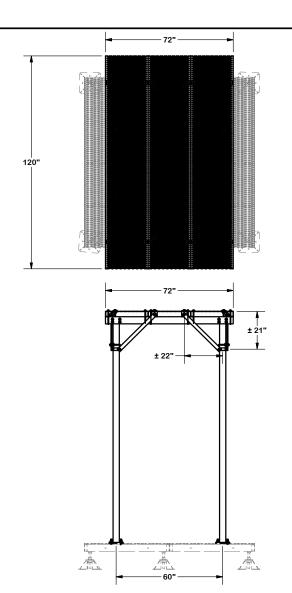
DESCRIPTION

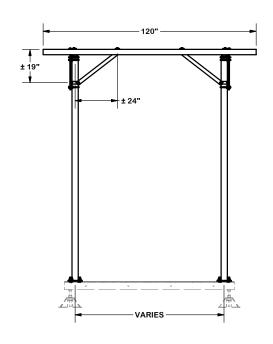
	SI P	TI RC	3	1	
_	_				

Engineering Support Team: 1-888-753-7446

Locations: New York, NY Atlanta, GA Los Angeles, CA Plymouth, IN Salem, OR Dallas, TX

ı							
CPD NO.		o.	DRAWN BY	ENG. APPROVAL	PART NO.		
0.0.00						2	
ı			I CEK 12/5/2016	l	MPCOV610	_	
ı			OLK 12/3/2010		INIT CO VOTO	0 8	
+						Ti d	
ı	CLASS	SUB	DRAWING USAGE	CHECKED BY	DWG. NO.	'' #	
ı	1				*******	ω	
ı	81 l	02	I CUSTOMER	BMC 12/9/2016	MPCOV610	w	
1	- '		J J J J J J J J J J J J J J J J J J J	2/0/2010	554616		
-							





TOLERANCE NOTES

TOLERANCES ON DIMENSIONS, UNLESS OTHERWISE NOTED ARE: SAWED, SHEARED AND GAS CUT EDGES (\$ 0.030") DRILLED AND GAS CUT HOLES (\$ 0.030") - NO CONING OF HOLES LASER CUT EDGES AND HOLES (\$ 0.010") - NO CONING OF HOLES BENDS ARE ± 1/2 DEGREE

ALL OTHER MACHINING (± 0.030") ALL OTHER ASSEMBLY (± 0.060")

PROPRIETARY NOTE:
THE DATA AND TECHNIQUES CONTAINED IN THIS DRAWING ARE PROPRIETARY INFORMATION OF VALMONT
INDUSTRIES AND CONSIDERED A TRACE SECRET. ANY USE OR DISCLOSURE WITHOUT THE CONSENT OF
VALMONT INDUSTRIES IS STRICTLY PROHIBITED.

DESCRIPTION

6' WIDE X 10' LONG COV FOR MODULAR EQUIPMENT PLATFORM



Locations:
New York, NY
Atlanta, GA
Support Team: Los Angeles, CA
1-888-753-7446
Salem, OR
Dallas, TX

CPD NO. DRAWN BY		DRAWN BY	ENG. APPROVAL	PART NO.		
		0514 40/5/0040		MDOOVOAO	з	
l		CEK 12/5/2016		MPCOV610	_	
CLASS	SUB	B DRAWING USAGE	CHECKED BY	DWG. NO.	т ,	
ایما		0110701170		110001010	ادسا	
81	02	2 I CUSTOMER	BMC 12/9/2016	MPCOV610	_ ~	
				551515		